

MOBILE DEVICE SECURITY BEST PRACTICES

4/10/24

Brad Miller, Director, Information Security

Threats to Mobile Devices



Use screenlocks, passcodes, and biometrics







Activate Find My iPhone/Device



2



Find My





Кеер device and apps (and uninstall ones you aren't using)

\leftarrow Settings General

Notifications Manage notification settings

App download preference Over any network

Auto-update apps Don't auto-update apps

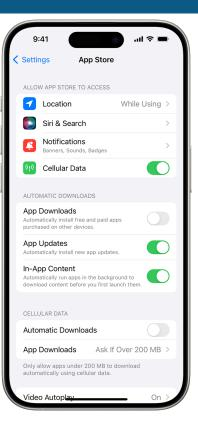
Auto-play videos Auto-play videos over Wi-Fi only

Theme Light

Clear local search history Remove searches you have performed from this device

Google Play preferences Remove history in your Wishlist, the Beta program, and other lists









4 Keep your identity secure

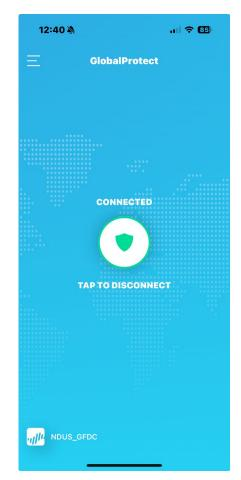




One account. All of Google working for you.



5 Only connect to secure Wifi or use a VPN







Use strong passwords and protect them

PhoneLife



6








Protect your privacy – Review App Permissions







8 Encrypt your device/data





Learn how encryption is used.

Because Apple will not have the keys required to recover your data, you will be guided to set up an alternate recovery method in case you ever lose access to your account.





g Backup your data

9:41						
(iCloud	Backup					
Automatical can restore ye	Cloud Backup Ily back up your iPhone s our data if you lose your t a new one. Learn more					
Back Up This	iPhone					
	cted to Wi-Fi, use your cel	9:00	₹48		Canada Ora	
When not connect network to autom		9:00 Google One	*41	ſ	Google One	۲
When not connect network to autom	cted to Wi-Fi, use your cel natically back up to iCloud eed your cellular data plar			DEVICE BACKU		•
When not connect network to autom cause you to exce	cted to Wi-Fi, use your cel natically back up to iCloud eed your cellular data plar	Google One Home Storage Benefits		DEVICE BACKUI		æ
When not connect network to autom cause you to exce Back Up Now	cted to Wi-Fi, use your cel natically back up to iCloud eed your cellular data plar	Google One Home Storage Benefits			minutes ago ata	•
When not connect network to autom cause you to exce Back Up Now	cted to Wi-Fi, use your cel natically back up to iCloud eed your cellular data plar	Google One Home Storage Benefits		Last backup: 2	minutes ago ata ago dia messages	•
When not connect network to autom cause you to exce Back Up Now	cted to Wi-Fi, use your cel natically back up to iCloud eed your cellular data plar	Google One Home Storage Benefits		Last backup: 2 Device d 2 minutes 2 minutes 2 minutes Photos a	minutes ago ata ago dia messages ago nd videos	•
When not connect network to autom cause you to exce Back Up Now	cted to Wi-Fi, use your cel natically back up to iCloud eed your cellular data plar	Google One Home Storage Benefits STORAGE USED 50 GB of 100 GB (50%) Coogle Drive Google Drive Gmail	Support Settings	Last backup: 2 Device d 2 minutes 2 minutes 2 minutes	minutes ago ata ago dia messages ago nd videos	•
When not connect network to autom cause you to exce Back Up Now	cted to Wi-Fi, use your cel natically back up to iCloud eed your cellular data plar	Google One Home Storage Benefits STORAGE USED 50 GB of 100 GB (50%)	Support Settings	Last backup: 2 Device d 2 minutes 2 minutes 2 minutes Photos a	minutes ago ata ago dia messages ago ago ago	Image: Control of the second secon



10 Don't fall for phishing or smishing

